



The author(s) shown below used Federal funding provided by the U.S. Department of Justice to prepare the following resource:

**Document Title:** Kentucky Juvenile Justice Reform

**Evaluation: Assessing the Effects of SB 200** 

on Youth Dispositional Outcomes and Racial and Ethnic Disparities, Executive

Summary

Author(s): Sarah Vidal, Elizabeth Petraglia, Trey

Arhtur, Michelle Harmon, Megan Foster,

**Nathan Lowe** 

**Document Number: 255931** 

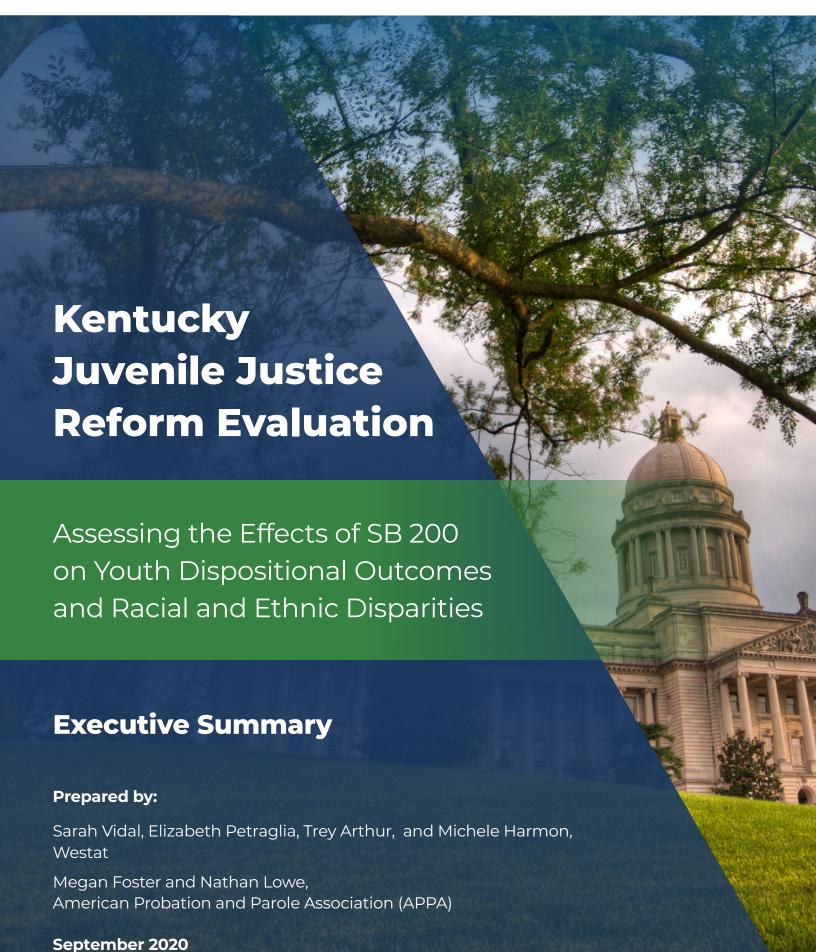
Date Received: December 2020

Award Number: 2016-JF-FX-0058

This resource has not been published by the U.S. Department of Justice. This resource is being made publically available through the Office of Justice Programs' National Criminal Justice Reference Service.

Opinions or points of view expressed are those of the author(s) and do not necessarily reflect the official position or policies of the U.S. Department of Justice.





# Introduction

In 2014, Kentucky embarked on a vast reform of the state's juvenile justice system through Senate Bill (SB) 200. The SB 200 legislation seeks to improve systems and youth outcomes by expanding access to timely, quality treatment and supervision in the community, focusing the most intensive resources on serious offenders, and enhancing data collection and oversight mechanisms to ensure the policies are working.

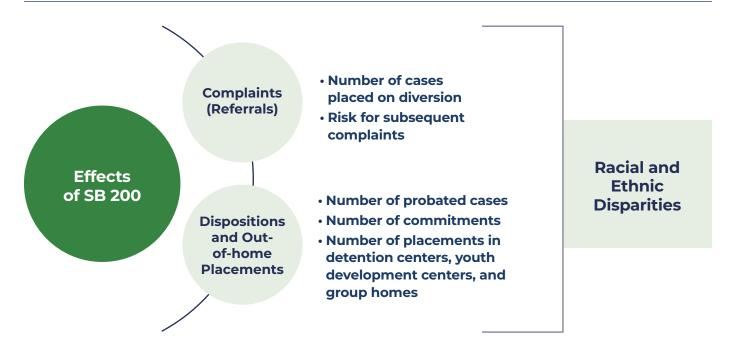
Westat, in partnership with the American
Probation and Parole Association (APPA), worked
with Kentucky agencies to evaluate key juvenile
justice reforms passed in the SB 200 legislation.

## **Objectives of SB 200 Legislation**

- Focus resources on the most serious offending youth;
- Reinvest savings into strengthening early intervention and prevention programs;
- Increase effectiveness of juvenile justice programs and services; and
- Improve government performance by providing oversight.

In previous reports, we described findings from an evaluation of the reform implementation process (Kaasa, Vidal, Meadows, Foster, & Lowes, 2019)<sup>1</sup> and an assessment of community-based services for justice-involved youth in Kentucky (Vidal et al., 2020)<sup>2</sup>. In this report, we describe findings on the **effects** of SB 200 on youth diversion, subsequent complaints filed, and dispositional outcomes. We also describe the **effects** of SB 200 on racial and ethnic disparities in youth outcomes (see Figure 1).

Figure 1. Summary of Evaluation Goals and Outcomes



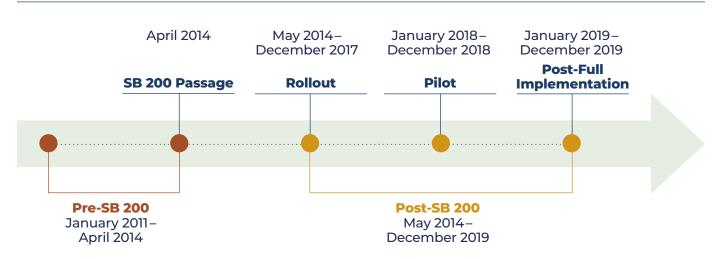
Available at https://nij.ojp.gov/library/publications/kentucky-juvenile-justice-reform-evaluation-implementation-evaluation-report.

<sup>&</sup>lt;sup>2</sup> Available at https://ojjdp.ojp.gov/library/publications/kentucky-juvenile-justice-reform-evaluation-assessment-community-based.

# Methodology

We analyzed administrative data from the Administrative Office of the Courts (AOC) and the Department of Juvenile Justice (DJJ) that include closed cases from January 1, 2011 through December 31, 2019. Recorded events between January 2011 and April 2014 were considered pre-SB 200 and events that happened between May 2014 and December 2019 were considered post-SB 200. Figure 2 below provides an illustration of the SB 200 timeline.

Figure 2. SB 200 Implementation Timeline



We conducted two sets of analyses focusing on (1) population-level data, using Interrupted Time Series (ITS) modeling and (2) individual, youth-level data, using Cox Regression, survival analysis.

# 1 Population-Level Analysis

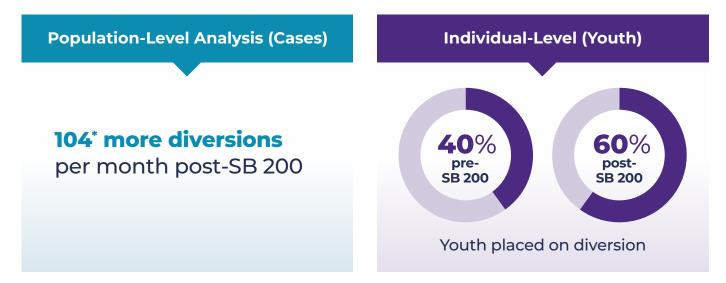
- Examines the effect of SB 200 on the population of referred or adjudicated cases
- Accounts for population-level characteristics such as race/ethnicity, offense severity
- Accounts for important preintervention trends
- Cannot draw conclusions about the effect of SB 200 on individual youth

# 2 Individual-Level Analysis

- Accounts for the youth's age, gender, race/ethnicity, severity of referral offense, SB 200 time period, diversion status
- Also examines the interaction between SB 200 and youth's race/ ethnicity and diversion status
- Allows inference on the effect of SB 200 on individual youth

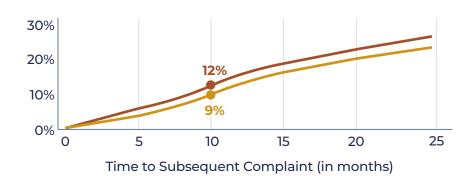
# **Findings**

1 The number of cases placed on diversion increased after implementation of SB 200.



2 The risk of a subsequent complaint was lower among youth who received referrals post-SB 200 than youth who were referred pre-SB 200.

Figure 3. Proportion of Youth With a Subsequent Complaint



For example, at ten months following baseline referral, approximately, 12% of youth whose baseline referral occurred pre-SB 200 had a subsequent complaint compared to approximately 9% of youth whose baseline referral happened post-SB 200.

**Pre-SB 200** 

**15.4\* months** to subsequent complaint

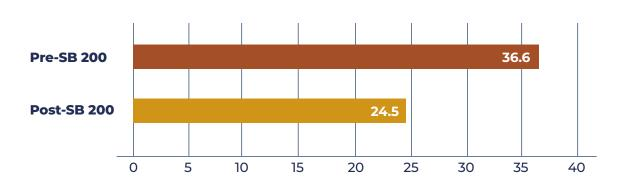
Post-SB 200

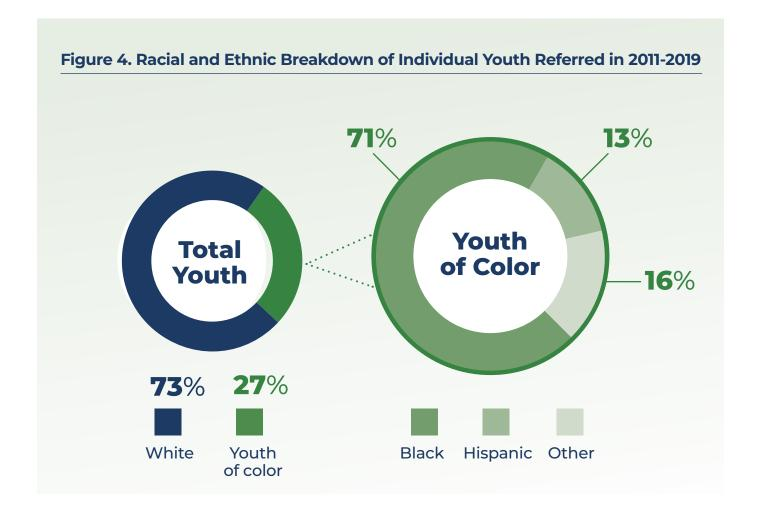
**18.9\* months** to subsequent complaint

<sup>\*</sup> Numbers are an average.

3 The number of commitments decreased post-SB 200 (see Figure 3); however, the number of placements in detention centers, YDCs, and group homes, as well as cases on probation, did not change.

**Figure 3. Average Monthly Count of Commitments** 





4 The number of youth of color placed on diversion increased post-SB 200.

#### **Population-Level Analysis (Cases)**

After SB 200, there were 53 additional diversions per month for every 100 youth of color referred as compared to White youth

### Individual-Level (Youth)

% Points

**Proportion** of youth of color placed on diversion after SB 200

(increase from 50% to 63%)

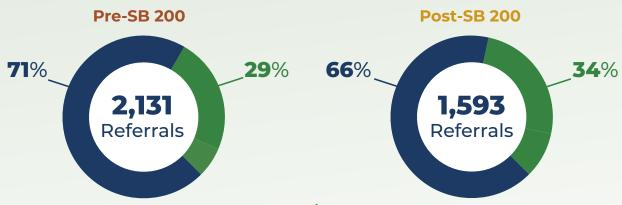
% Points

**Proportion** of White youth placed on diversion after SB 200

(increase from 63% to 74%)







Although the average number of referrals for youth of color decreased post-SB 200, there was an increase in the proportion of youth of color among referrals—about 85 more referrals per month.





Youth of color

5 Youth of color and White youth had comparable risk for subsequent complaint pre- and post-SB 200; however, youth of color were at greater risk for a subsequent complaint overall.

Post-SB 200

#### Pre-SB 200



6 SB 200 did not change the existing relationships between the number of adjudicated youth of color and youth of color placed in any out-of-home facilities.

**Descriptive Statistics** (Does not account for case and demographic characteristics)

Average number of adjudicated cases **decreased by 39%** post-SB 200

Proportion of adjudicated youth of color **increased from 35% to 41%** post-SB 200 Total number of placements decreased by 26%

Proportion of youth of color in any placement facility **increased from 36% to 46%** post-SB 200

**ITS, Regression Modeling** (Adjusts for changes in case characteristics and demographics over time)

SB 200 did not exacerbate existing racial and ethnic disparities in the number of adjudicated cases and cases placed in out-of-home placements.

<sup>\*</sup> Numbers are an average.

# Recommendations



#### Research

- Continue to track and compare trends regarding use of diversion over a multiyear period
- Track long-term outcomes of youth who have been diverted or are otherwise involved in the juvenile justice system
- Examine specific components of enhanced case management under SB 200 (e.g., risk and needs assessment tools, graduated sanctions)
- Conduct periodic needs assessment to identify gaps and ensure that current and new policies and practices are responsive to stakeholder needs



## **Policy**

- Examine further the unintended consequences of "upcharging" and prosecutorial and judicial overrides
- Expand the types of lowlevel offenses that may be considered for a mandatory diversion referral to include additional misdemeanor complaints and first-time non-violent felonies
- Evaluate the implementation and outcomes of the Fiscal Incentive Fund



## **Practice**

- Incorporate youth and family voice in research, policy, and practice decision-making
- Continue to implement and review strategies to reduce racial and ethnic disparities
- Bring in additional stakeholders and experts around racial justice to provide recommendations, conduct trainings, and advise policymakers
- Continue staff trainings (including booster trainings) and expand trainings to other stakeholders
- Continue enhanced data tracking and monitoring, and data sharing between agencies to better inform policies and practices

## **Lessons Learned**

### To Promote Buy-In and Include Diverse Voices

- 1. Identify a **champion** devoted to leading the reform effort. Infrastructure must be implemented to aid in supporting the champion and sustainability of reforms.
- 2. Obtain support from technical and training assistance (TTA) providers early on in the process to help with planning, development, and implementation of reforms.
- **3.** Provide **funding for the reform up front** to allow for partnerships with TTA providers and reduce challenges with implementation.
- **4.** Develop a **buy-in and stakeholder engagement plan** to help manage state-wide transitions.
- **5.** Implement **diverse and comprehensive trainings** for staff directly involved in reforms and others whose buy-in is necessary.
- **6.** Establish a **multi-agency oversight council** to support inter-agency communication and leadership support of reform implementation.

## To Promote Data Gathering, Sharing, and Utilization

- 1. Improve data tracking before, during, and after implementation of the reform to effectively identify areas for reform and monitor successes and unintended consequences.
- 2. Conduct staff trainings on how to efficiently and accurately use data entry tools.
- 3. Support data collection policies and practices with manuals and data codebooks.
- **4.** Conduct **quality assurance checks** early on (when new data elements are collected or data entry tools are set up) and on a regular basis to assess and address missing or inaccurate data.
- **5.** Create a **Memorandum of Understanding** (or Information Sharing Agreement) to allow for data sharing across agencies.